

Financial Fragility and Resilience in Europe and the US amid COVID-19

Annamaria Lusardi

The George Washington University, GFLEC, and Italian Financial Education Committee

December 2, 2020

Three topics

Measurement of financial fragility

2 The role of financial literacy





Measuring financial fragility in the wake of the 2007-2008 financial crisis in the US

Touch the pulse of households' personal finances

A simple stress test for households

Looking for a measure of wellbeing



GFLEC GLOBAL FINANCIAL LITERACY EXCELLENCE CENTER

Measuring financial fragility

How **confident** are you that you could come up with **\$2,000** if an **unexpected need** arose **within the next month**?

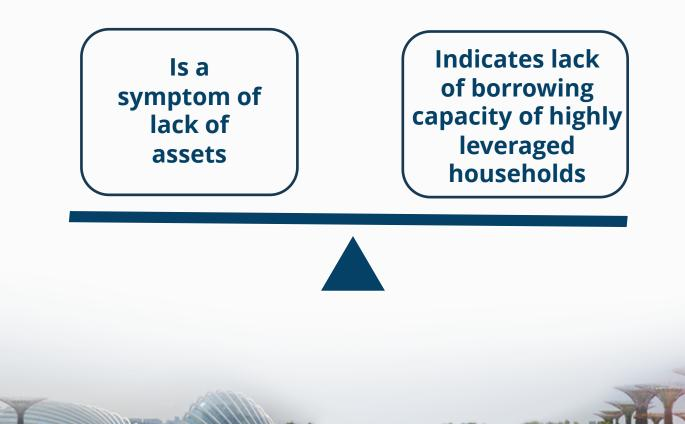
- I am certain I could come up with the full \$2,000.
- I could probably come up with \$2,000.
- I could probably not come up with \$2,000.
- I am certain I could not come up with \$2,000.
- Don't know.
- Prefer not to say.

From Lusardi and Tufano, BPEA, 2011

People with these responses are classified as financially fragile



Financial fragility: What this question measures





Collecting data over time: 2009 – 2020

2009 TNS Global Economic Crisis Survey

David H. Romer and Justin Wolfers, Editors **Brookings Papers** ONOMIC ACTIVITY SPRING 2011 **KRUEGER and MUELLER** on Job Search and Emotional Well-Being in the Great Recession LUSARDI, SCHNEIDER, and TUFANO on the Financial Fragility of Households SWANSON on Operation Twist and Its Implications for QE2 MANKIW and WEINZIERL on the Welfare Consequences of Alternative Stabilization Policies **BURDA and HUNT** on the German Labor Market Miracle BALL and MAZUMDER on Recent Inflation Dynamics and the Phillips Curve

GFLEC GLOBAL FINANCIAL LITERACY EXCELLENCE CENTER

2012 FINRA National Financial Capability Study (NFCS)



Financial Capability in the United States Report of Findings from the 2012 National Financial Capability Study



2020 TIAA Institute-GFLEC Personal Finance Index (P-Fin Index)

The 2020 TIAA Institute-GFLEC Personal Finance Index

Many Do Not Know What They Do and Do Not Know

Paul J. Yakoboski, TIAA Institute

Annamaria Lusardi, The George Washington University School of Business and Global Financial Literacy Excellence Center (GFLEC)

Andrea Haslet, The George Washington University School of Business and Global Financial Literacy Excellence Center (GRLEC)

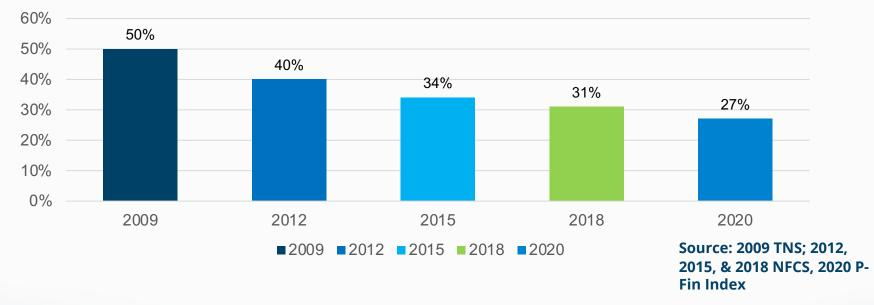


DTIAA Institute

GFLEC

Our long term research on financial fragility

Financial Fragility Over Time



Financial fragility has been declining over time, but more than 1 in 4 Americans had difficulty dealing with a mid-size shock when the economy was doing well.

GLOBAL FINANCIAL LITERAC

The images of financial fragility when the economy shut down in 2020 and the government shut down in 2019

Long lines at food banks in 2020



Long lines at food banks in 2019

Federal workers line up for free meals, visit food banks as shutdown hits Day 28







Who are the most financially fragile? Evidence from the 2015 NFCS

Millennials (age 18-34)

43% of Millennials are financially





Women

39% of American women are financially fragile vs. 28% of men

Middle-Income (income \$25K-\$75K)

• 33% of middle-income people are financially fragile* Age 25-60, 2015 NFCS



...but also



Upper Middle Class

29% of people with income between \$50K and \$100K are financially fragile

Sample age 25-60



College Graduates

25% of college graduates age 25-60 are financially fragile



Fully Employed

31% of fully employed people are financially fragile

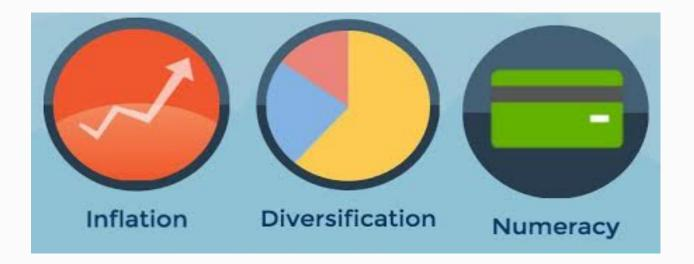
Sample age 25-60

Source: 2015 NFCS





Financial fragility is high among those with low financial literacy

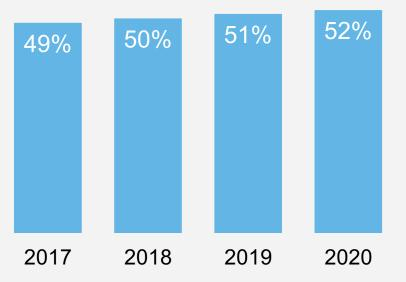


 Financial literacy (Big Three): Knowledge of simple concepts (interest rates/numeracy, inflation, and risk diversification)

EXCELLENCE CENTE

A richer measure of financial literacy: P-Fin Index (28 questions)

% of P-Fin questions answered correctly





Source: TIAA Institute-GFLEC Personal Finance Index (2017-2020).

EL EC

What people know and how financial literacy is changing over time

% of P-Fin questions answered correctly

64% 2020 Borrowing 61% 2017 59% Saving 53% 56% Earning 49% 56% Consuming 53% Go-to info 50% 47% sources 48% Investing 46% 47% Insuring 44% Compre-37% hending risk 39%

Source: TIAA Institute-GFLEC Personal Finance Index (2017, 2020).

Risk & insuring are what people know the least

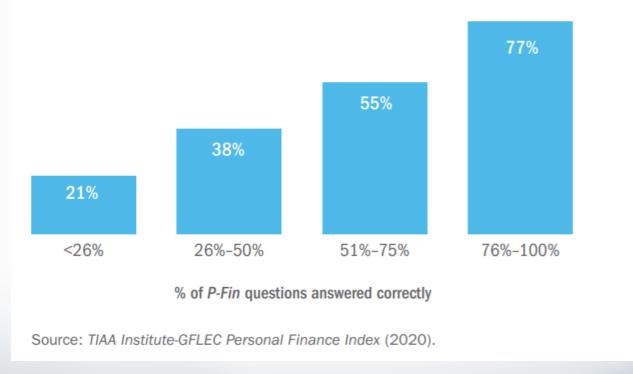
FC

The strong link between financial literacy and financial fragility

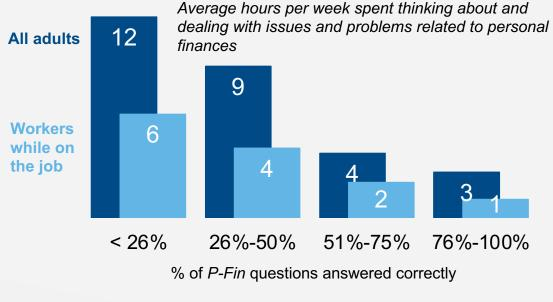
FI EC

Those with greater financial literacy are less likely to be financially fragile.

% who could certainly come up with \$2,000 if an unexpected need arose within the next month



Another indicator: Number of hours per week in total and at work spent thinking about and dealing with personal finance issues




Source: TIAA Institute-GFLEC Personal Finance Index (2020).

Turning to Europe



New evidence from the pandemic: Financial literacy and fragility in Italy (June 2020)



FIEC



EMERGENZA COVID-19: GLI ITALIANI TRA FRAGILITÀ E RESILIENZA FINANZIARIA





Financial literacy proved to be a shield to protect households against shocks

Financial fragility in Europe: Our Bruegel's policy contribution

The financial fragility of European households in the time of COVID-19

Maria Demertzis, Marta Domínguez-Jiménez and Annamaria Lusardi

Executive summary

MARIA DEMERTZIS (maria. demertzis@bruegel.org) is Deputy Director of Bruegel

Policy Contribution

Issue n'15 | July 2020

MARTA DOMÍNGUEZ-JIMÉNEZ (marta. dominguez@bruegeLorg) is a Research Assistant at Bruegel

ANNAMARIA LUSARDI (alusardi@gwu. edu) is Academic Director of the George Washington University Global Financial Literacy Excellence Center

FLEC

EXCELLENCE CENTER

THE CONCEPT OF household financial fragility emerged in the United States after the 2007-2008 financial crisis. It grew out of the need to understand whether households' lack of capacity to face shocks could itself become a source of financial instability, in addition to risks to the stability of banks and the greater financial system. The concept goes beyond assessing the level of assets and encompasses the state of household balance sheets, including indebtedness. It relies also on individual perceptions of the ability to rely on families and friends and other methods to deal with shocks, though such aspects are less easy to measure and rely frequently on self-assessments.

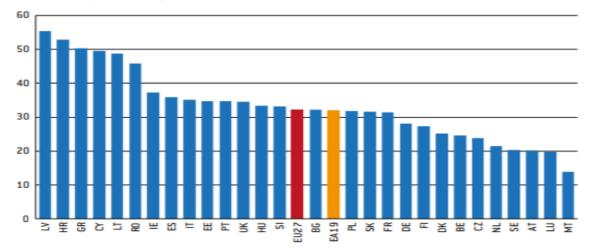
 IN THE WAKE of COVID-19, we ask how well-prepared households were in the European Union (including the United Kingdom) to handle an unexpected expense. Two years before the pandemic hit, a substantial share of EU households reported that they would be unable to handle unexpected expenses. In some EU countries, many households had savings equivalent to just a few weeks of basic consumption.

 WE FIND THAT one in three EU households is unable to meet an unexpected shock during regular times, let alone during a pandemic. COVID-19-related support measures put in place across the EU are intended to provide economic help to those households where members have lost jobs or face a severe reduction in income. However, in a number of countries where one in two households was already fragile - typically countries that are already economically weaker - state help is likely to be smaller and shorter-lived. Policies that increase financial resilience in structural ways will become necessary in the future.

Financial fragility in Europe

In Figure 1, we plot the share of households that self-reports being unable to deal with an unexpected required expense. The data refers to 2018, a period of growth (albeit moderate) among European countries but, importantly for this exercise, not a period of specific financial stress.

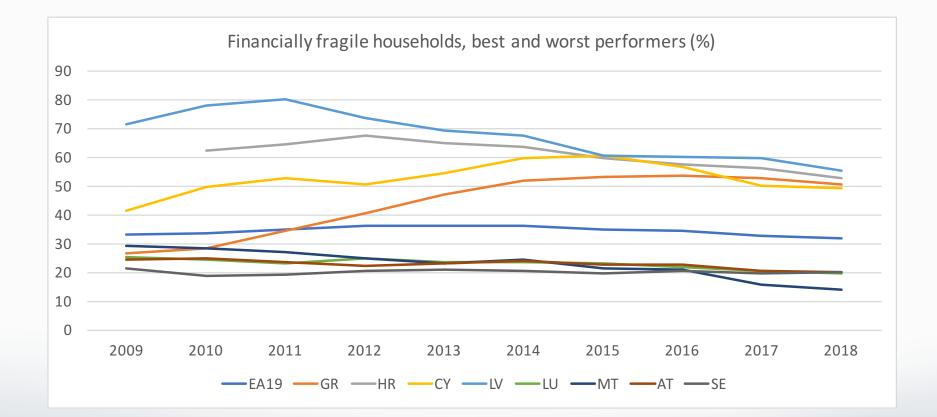
Figure 1: Household inability to meet an unexpected required expense, all households, percentage shares, 2018



Source: Eurostat, EU-SILC. Notes: EU27 displays the average of all EU member states after January 2020 (those exhibited except the UK). EA19 is the euro-area average.

GFLEC GLOBAL FINANCIAL LITERACY EXCELLENCE CENTER

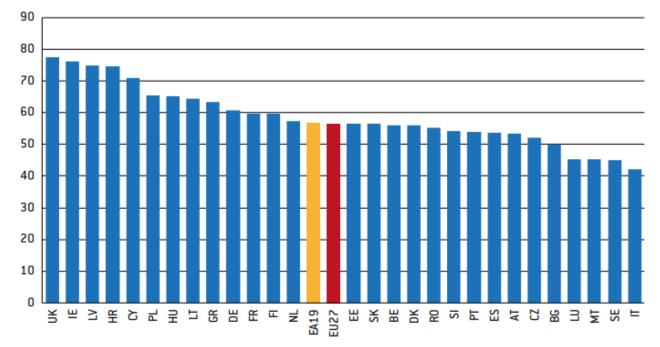
Financial fragility in Europe over time



FC CE CENT

Financial fragility in Europe: Single parent households

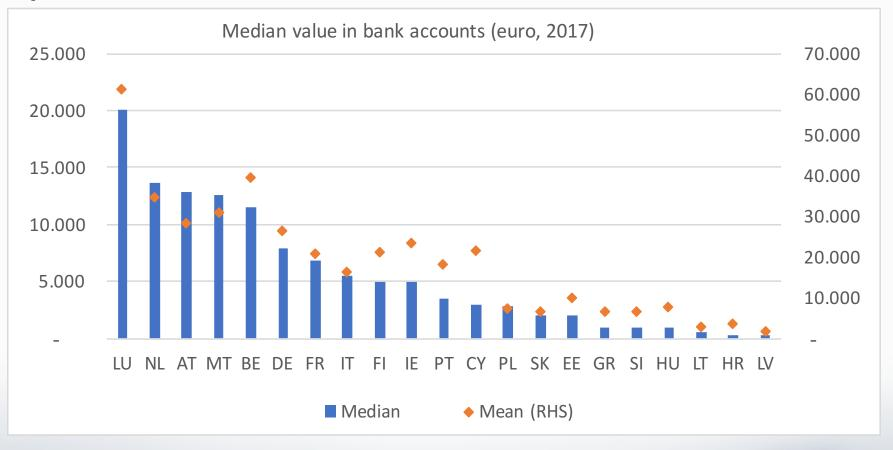
Figure 4: Household inability to meet an unexpected expense, single person household with dependent children, percentage shares, 2018



Source: Eurostat, EU-SILC.

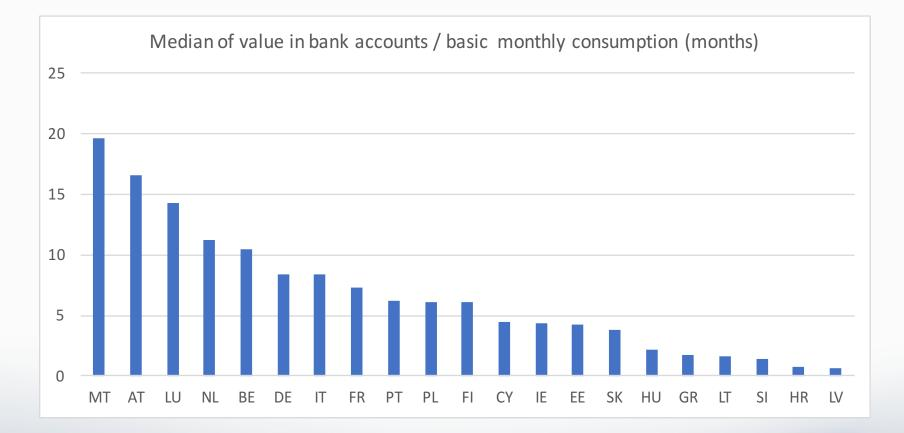
GFLEC GLOBAL FINANCIAL LITERACY EXCELLENCE CENTER

Even when looking at bank accounts, many households did not have liquid assets to deal with shocks



GEOBAL FINANCIAL LITERACY EXCELLENCE CENTER

How long liquid assets can support consumption



GFLEC SLOBAL FINANCIAL LITERACY EXCELLENCE CENTER

A quote from a central banker in Europe

"Many like us have long considered financial literacy as an essential tool for individuals to manage their financial affairs wisely and to be prepared for the unexpected. But following the outbreak of COVID-19, financial literacy became a survival skill which everyone needs to build greater resilience and to navigate a sea of uncertainty."

Vice Governor Luís Máximo dos Santo, Banco de Portugal.



Some considerations

- Financial fragility was high even before the COVID-19 pandemic
 - Many families would not have been able to face a mid-size shock, let alone a big one
- Financial fragility remains high even when the economy does well
 - Low levels of precautionary savings
- There are large differences in financial fragility among the population
 - Some groups were vulnerable well before COVID-19
- Financial illiteracy is another source of fragility
 - People know little about risk and risk management



Looking forward



Looking forward

- The crisis gives us an opportunity to reimagine the future and we cannot go back to the "normal" before the pandemic because that normal was not good enough.
- Need to work toward a more resilient society
- New policies and programs are needed and some are underway
 - OECD Recommendation on Financial Literacy
 - European Commission integrated financial literacy in its Capital Markets Union (CMU) Action Plan



Looking forward: Policies and programs

To change the statistics, we need large and scalable programs, such as:

- Financial education in school
 - Starting from elementary school to college and beyond
- Financial education in the workplace
 - There are costs to employers for the financial illiteracy of employees
- Financial education where people go to learn
 - Websites, museums, theaters...



Public policy : Toward a new ecosystem

Building a financially resilient society

- Add financial literacy among indicators of wellbeing/aggregate statistics to monitor
- Toward a more inclusive society





Some of the programs done by GFLEC based on our data and research



Fast Lane initiative: Promoting financial education in high school

- Provides research-based guidance and support for (1) students, (2) teachers, (3) school administrators, (4) parents/guardians, (5) policy makers, and (6) community members
- Making sure young people are on the fast lane to financial prosperity



GFLEC GLOBAL FINANCIAL LITERACY EXCELLENCE CENTER

Personal Finance course at the George Washington University

- Personal Finance courses for undergraduate and graduate students
- Extensive coverage of risk and risk management
- Paying attention to gender and other differences in financial literacy
- Material available for free on our website



Financial education in the workplace (targeted to Millennials)

Set-up:

- Design of a low-cost, easily-replicable financial education program called «Five Steps to Planning Success»
- Covering five basic financial planning concepts that relate to retirement
- Delivery models: written narratives and online videos
- Evalutation: control and treated groups using online survey (Rand ALP)

Program:

- Targeted to young workers
- Covered concepts that people know the least, for example risk, in a simple story



Short video about risk: Don't put all your eggs in one basket



Assessed effectiveness of different methods of teaching using Rand American Life Panel (ALP)



Scaling up

We built a toolkit for NYSE to promote financial wellness in the workplace





The Employer Checklist

Ten key steps to financial fitness, divided into three stages and designed to help employees meet their financial goals.

The success of employee benefit programs depends on employee participation rates! Nearly four in five employees claim they would benefit from financial advice and answers to everyday questions. Improve employee participation rates, employee welfare and your company's bottom line by using our customizable employeer and employee financial fitness toolkits.



THE BASICS

Automatic Enrollment Participation soars when employees are automatically enrolled.

Automatic Escalation Scheduled increases make the most of automatic enrollment.

Lifecycle Asset Allocation Give employees the chance to grow their retirement savings. MORE





Did You Know?

Follow Us



1870s. Originally a Chinese Gong was used, but brass bells have been used since the Exchange moved to its current location in 1903. Visit our history page to learn more fascinating facts. MORE

Bells were

NYSE when continuous trading was instituted in the

introduced on the

Ask Our Experts a Question







Life sometimes is a storm



The Storm on the Sea of Galilee Rembrandt, 1633

Should household financial resilience be part of public policy?

EXCELLENCE CENTE

GFLEC SLOBAL FINANCIAL LITERACY EXCELLENCE CENTER



Thank you!