

### Financial Literacy: A Global Perspective

#### Annamaria Lusardi

The George Washington University School of Business Academic Director, Global Financial Literacy Excellence Center (GFLEC)

## The growing importance of financial literacy

#### A new economic landscape

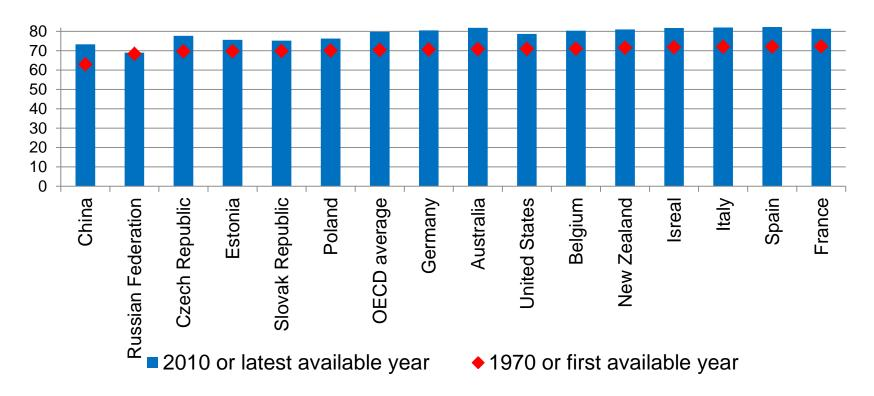
#### Major changes in many markets and institutions

- Changes in pension systems
  - More individual and private accounts
- Changes in labor markets
  - Divergence in wages skills are critical
- Changes in financial markets
  - Greater complexity
  - More opportunities to borrow & in large amounts





### Increase in life expectancy changes everything



Source: OECD Factbook 2013: Economic, Environmental and Social Statistics © OECD 2012

- Life expectancy is high, and has kept growing.
- Young people today will need to be able to support themselves for many years.
- These changes are happening globally



#### The growing importance of financial literacy, cont.

### Finance is what we do every day

## Financial decisions happen frequently, are part of what we do every day

- Methods of payment, managing liquidity
  - Buying on cash or credit?
  - Having basic financial instruments, such as a bank account
- Having/making a budget
  - Making spending decisions
- Short-term planning
  - Making ends meet

#### These decisions are consequential



## Many questions

#### Given these changes:

- 1. How well-equipped are people to deal with this new economic environment?
- 2. How does Brazil compare with other countries?
- 3. Are there vulnerable groups?
- 4. What can be done to improve financial literacy?



# Measuring financial literacy across countries

How well-equipped are people?

#### **GFLEC** work:

- Financial Literacy around the World (FLAT World) project
- 2. OECD' Programme for International Student Assessment (PISA)
  - Finlit among the young (15 year olds)
- 3. S&P Global Financial Literacy Survey



# Financial Literacy around the World (FLAT World)

#### Evidence from 14 countries:

- ❖ USA
- The Netherlands
- Germany
- Italy
- Russia
- Sweden
- New Zealand
- ❖ Japan
- Australia
- France
- Switzerland
- Romania
- Canada
- Finland








# PISA 2012 Results: Students and Money

FINANCIAL LITERACY SKILLS FOR THE 21ST CENTURY

**VOLUME VI** 



#### New data on financial literacy around the world

- The S&P Global FinLit Survey is the largest, most comprehensive measure of financial literacy.
- Interviewed more than 150,000 adults age 15+ in over 140 countries
- The survey provides key information to policy makers, regulators, the private sector, and academics



GALLUP





## Measuring financial literacy

#### What questions to ask

- Theory: Saving (borrowing) and investing
  - Life-cycle model of saving
  - Portfolio choice

#### Concepts:

Interest compounding

Inflation

Risk diversification

These theories/concepts apply everywhere (work of Nobel Prize Winner Angus Deaton)



## Measuring financial literacy

Big Three (three financial literacy questions)

- 1. Numeracy/interest compounding
- 2. Inflation
- 3. Risk diversification

The Big Three are used in the FLAT World project

Being financially literate: How many can answer these 3 questions correctly, and how many can correctly answer 2 out of the 3 questions



#### The S&P Global FinLit Survey



# The survey covers four topics:

- Numeracy
- Interest compounding
- Inflation
- Risk diversification

Being financially literate: How many can answer 3 out of these 4 topics correctly



## Measuring financial literacy

#### Numeracy/ simple Interest

Suppose you need to borrow \$100. Which is the lower amount to pay back: \$105 or \$100 plus three percent? [105 US dollars; 100 US dollars plus three percent; don't know; refuse]

#### Interest Compounding

Suppose you put money in the bank for two years and the bank agrees to add 15 percent per year to your account. Will the bank add more money to your account in the second year than it did in the first year, or will it add the same amount of money in both years? [*more*; the same; don't know; refuse]

Suppose you had \$100 in a savings account and the bank adds 10 percent per year to the account. How much money would you have in the account after five years if you did not remove any money from the account? [more than 150 US dollars; exactly 150 US dollars; less than 150 US dollars; don't know; refused



## Measuring financial literacy

#### Inflation

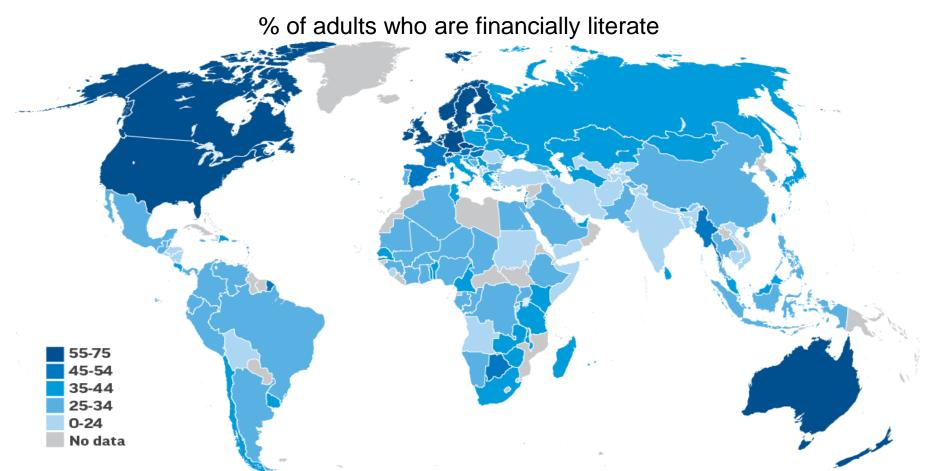
Suppose over the next 10 years the prices of things you buy double. If your income also doubles, will you be able to buy less than you buy today, the same as you can buy today, or more than you can buy today? [less; the same; more; don't know; refuse]

#### **Risk Diversification**

Suppose you have some money. Is it safer to put your money into one business or investment, or to put your money into multiple businesses or investments? [one business or investment; multiple businesses or investments; don't know; refuse to answer]



## Financial literacy globally



 Only 1 in 3 adults worldwide responded correctly to three out of four topics. In Brazil, 35% are financially literate



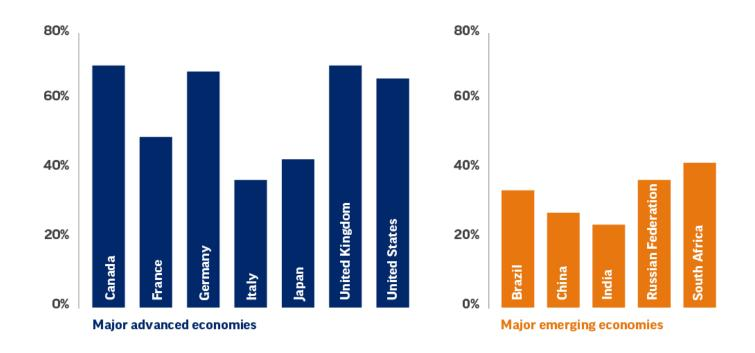
#### **Global Ranking**

Norway, Denmark, and Sweden lead the world with 71% of adults answering three out of four topics correctly.

In the US, 57% answer three out of four topics correctly. US ranks 14<sup>th</sup> in the world

|   | GFLS<br>Ranking | Country       | at least 3 out of 4 topics answered correctly (%) |
|---|-----------------|---------------|---|
|   | 1               | Norway        | 71%   |
|   | 2               | Denmark       | 71%   |
|   | 3               | Sweden        | 71%   |
|   | 4               | Israel        | 68%   |
|   | 5               | Canada        | 68%   |
|   | 6               | UK            | 67%   |
|   | 72 (Median)     | Bulgaria      | 35%   |
|   | 73              | Côte d'Ivoire | 35%   |
|   | 140             | Angola        | 15%   |
|   | 141             | Somalia       | 15%   |
|   | 142             | Afghanistan   | 14%   |
| _ | 143             | Albania       | 14%   |
|   | 144             | Yemen         | 13%   |

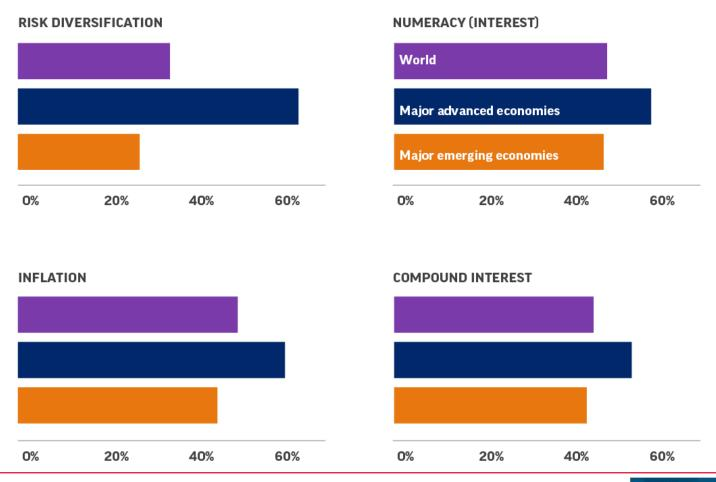
# Financial literacy in advanced countries and in emerging economies



- Financial literacy is low even in advanced countries (e.g. Italy)
- Financial literacy is low among BRICS countries




# Financial literacy around the world: Which topics do people know?





# Financial literacy in Brazil: Which topics do people know?





#### Financial literacy globally: knowledge of inflation

% of adults who answer the financial literacy questions correctly 80% 60% 40% 20% 0% Georgia Finland Japan World Argentina Netherlands Bosnia and Herzegovina Russian Federation Germany Sweden experienced hyperinflation low and stable inflation or deflation tradition answered at least 3 out of 4 topics correctly answered inflation topic correctly

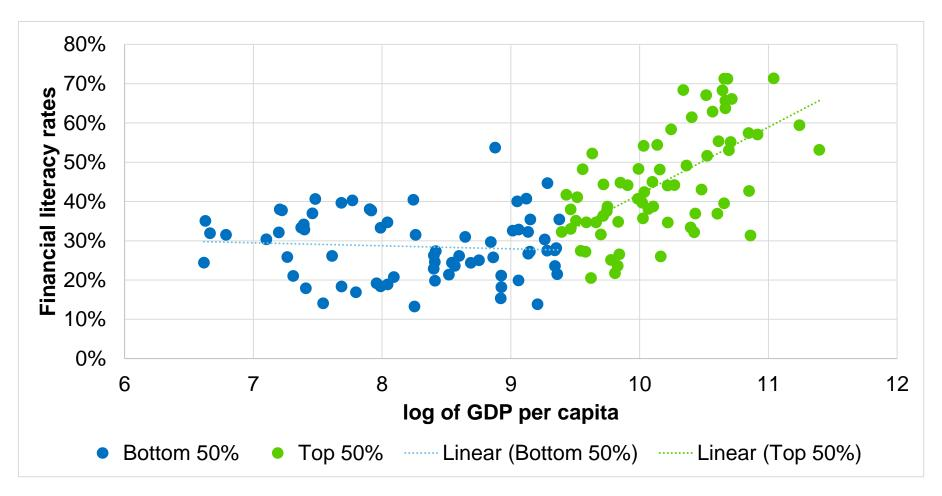


# Digging deeper in the financial literacy measure

- Inflation and simple interest/numeracy is what people know most across countries
  - There are differences across countries
- Risk diversification is what people know the least
  - Largest differences across countries
- Evidence of learning by experience
  - Respondents in countries that experience hyperinflation know more about inflation



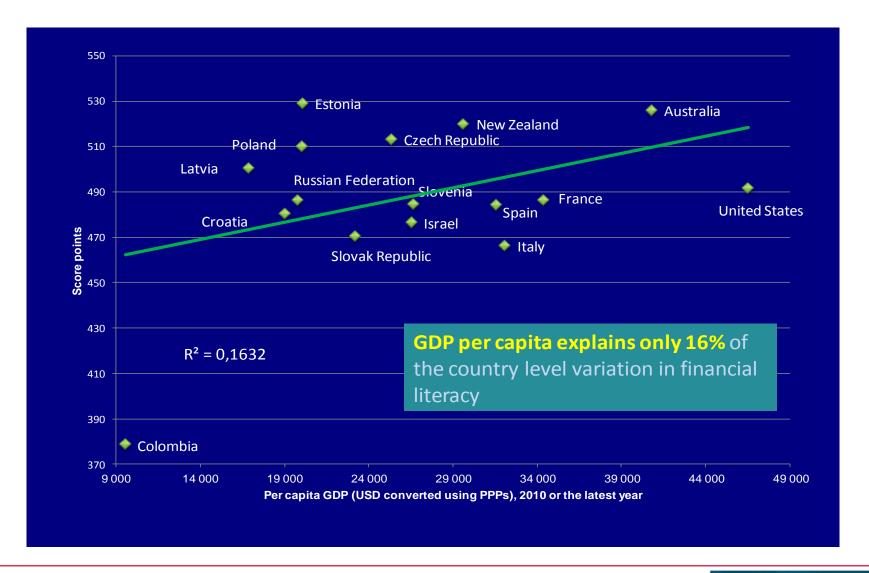
#### Financial literacy and log of GDP per capita



Positive relationship in higher income countries

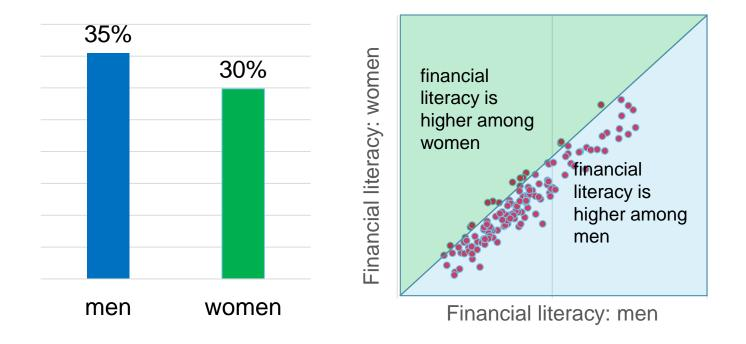


### Financial literacy and GDP per capita in PISA





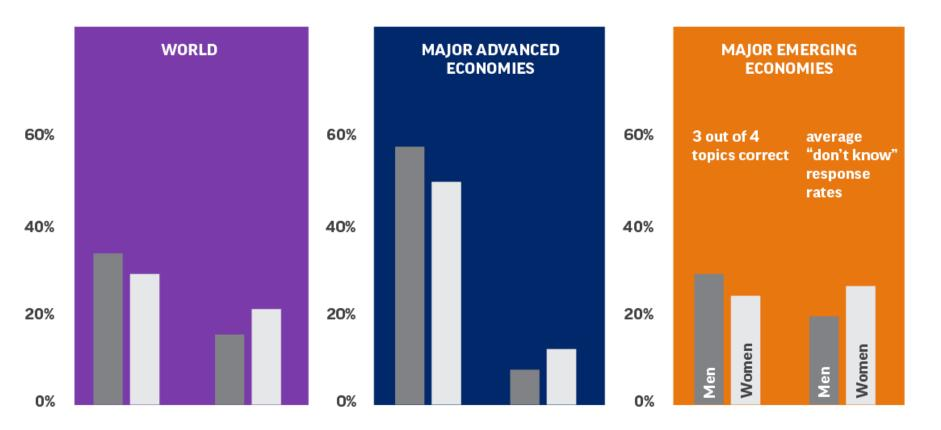
## The gender gap in financial literacy



- The average gender gap in financial literacy is 5 percentage points
- The gender gap in financial literacy is present in most countries



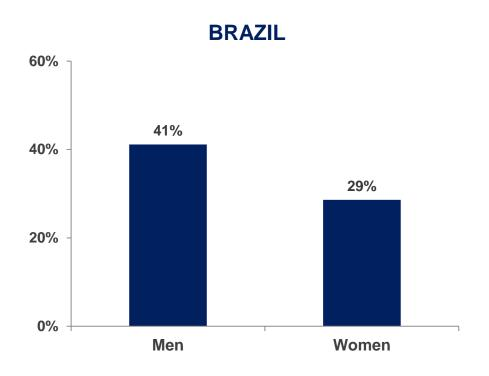
## The gender gap in financial literacy



- The average gender gap in financial literacy is 5pps
- The gender gap in financial literacy is present in most countries
- Women are more likely to answer "I do not know"



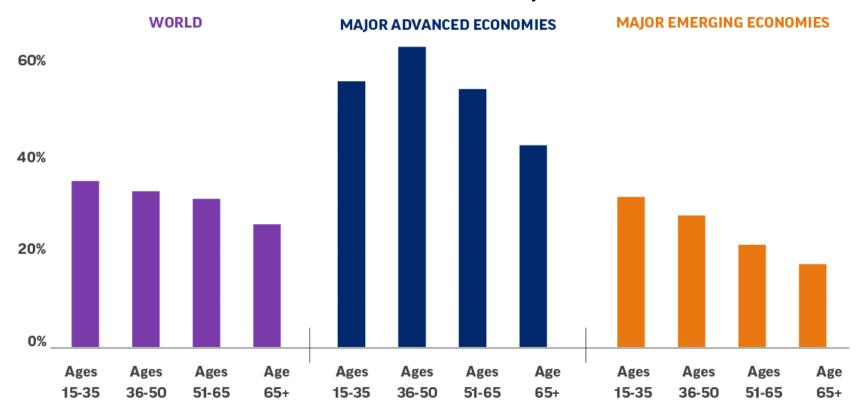
## The gender gap in financial literacy



 The gender gap in financial literacy in Brazil is 13pps, much higher than the average gap in the world



#### Financial literacy over the life cycle

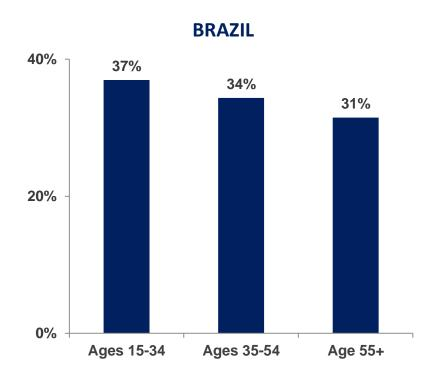


- Different life cycle profiles of financial literacy across countries
- Young adults in major emerging countries are more financially literate than older respondents



### Financial literacy over the life cycle

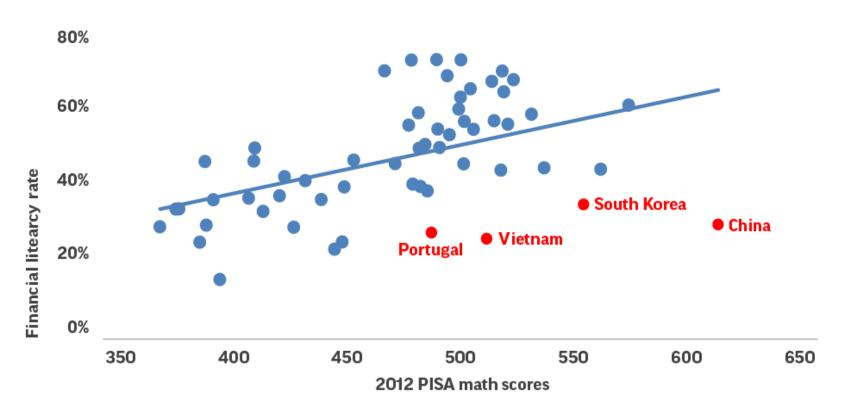
% of adults who are financially literate



Young adults in Brazil are more financially literate than older respondents



#### Combining data from PISA (math) & Global Survey

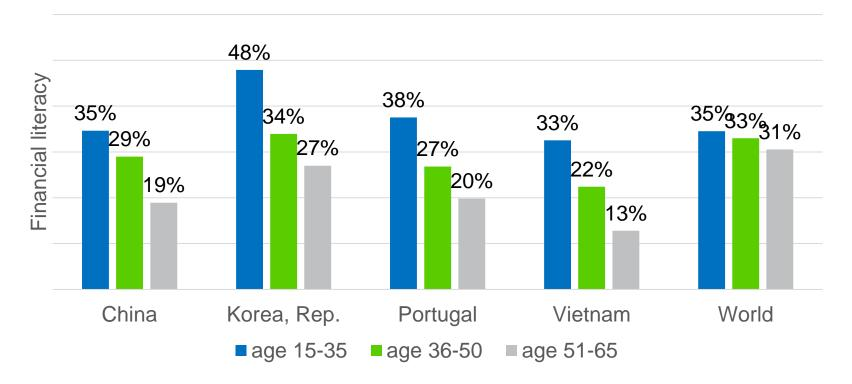


- Positive relationship between knowledge of the young and the general population
- The young are doing well in some countries



## Financial literacy among the young in selected countries

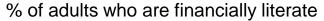
% of adults who are financially literate

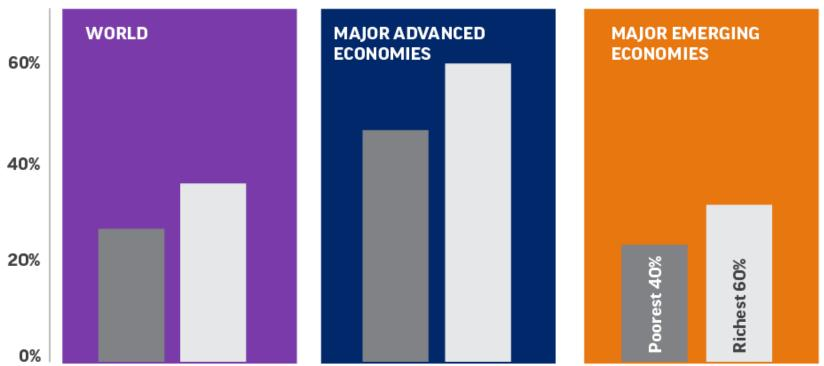


Financial literacy is relatively high among the young in these countries



### Financial literacy and income inequality



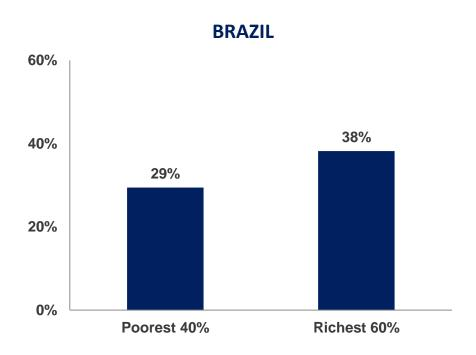


 Of adults in the richest 60% of households in the major emerging economies, 31% are financially literate, against 23% of adults in the poorest 40% of households.



## Financial literacy and income inequality

% of adults who are financially literate



 Of adults in the richest 60% of households in Brazil, 38% are financially literate, against 29% of adults in the poorest 40% of households.



# Differences in financial literacy around the world

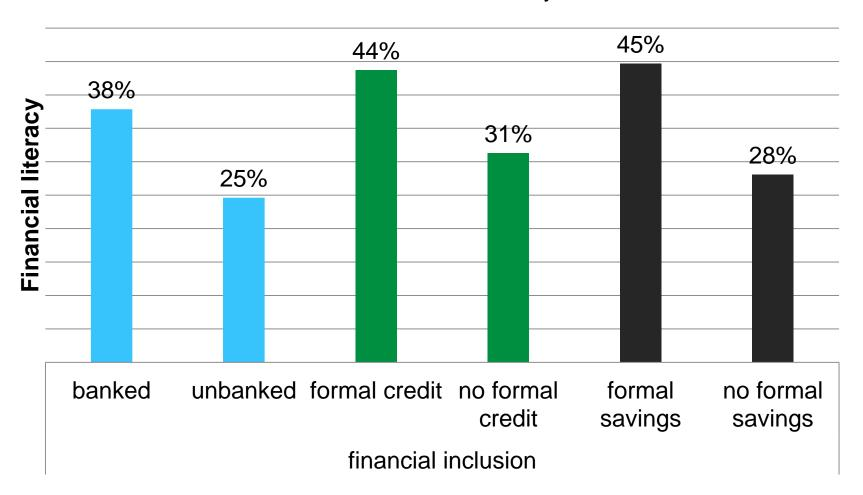
Very rich data to understand differences in finlit

- ➤ Differences in financial literacy are large across countries and within countries
- Gender differences in financial literacy in all countries
  - ➤ Women are more likely to know that they lack knowledge!
- > The young are a vulnerable group, but not in all countries
- Differences across income groups



## Financial literacy and financial inclusion

% of adults who are financially literate

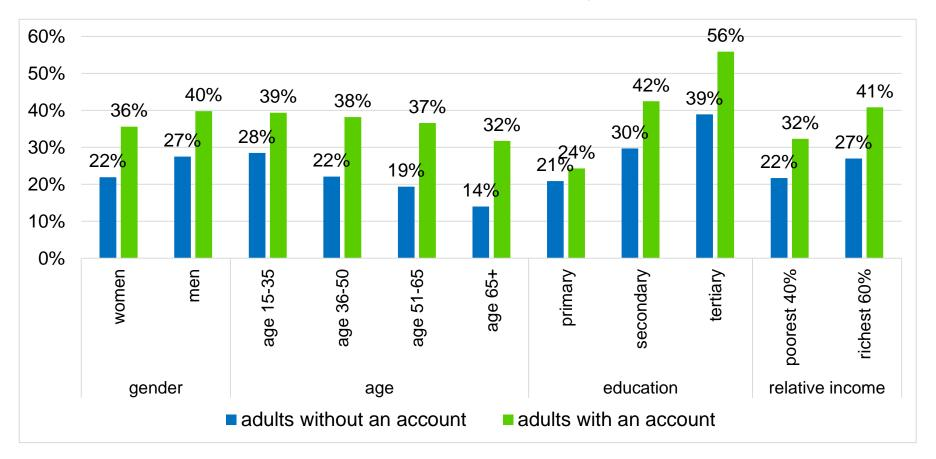


Source: GFLS & Global Findex database



## Financial literacy and bank accounts

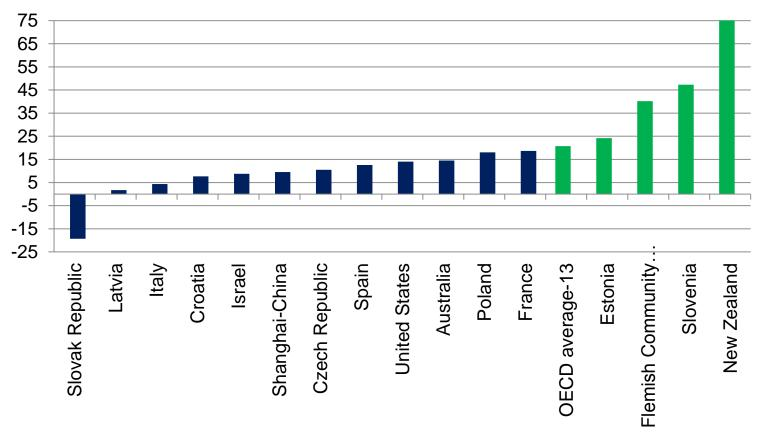
% of adults who are financially literate



Positive links between financial literacy and financial inclusion



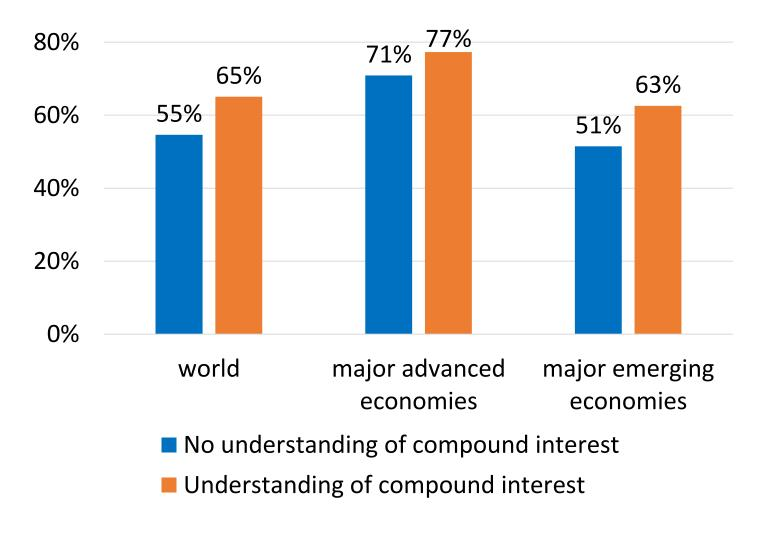
# Financial literacy and bank account holding (accounting for socio-demographics) in PISA



On average across OECD countries and economies, students who hold a bank account score 21 points higher than students with similar socio-economic status who do not.



#### Account use among account holders who save



Source: GFLS & Global Findex database



### Several findings

#### Summary and take-aways

- Financial illiteracy is widespread in the population
- Risk diversification is most difficult concept to grasp
- Differences in financial literacy are very large across demographic groups
- There is a link between financial literacy and financial inclusion



### What can be done to improve finlit

#### How these data can inform policy and programs

- Financial illiteracy is widespread
  - We are at a crisis level
- One size does not fit all
  - Need for more targeted programs, particularly for vulnerable groups
- Women are ideal targets for financial educ programs
- ➤ Limited (one-time) financial education programs are not going to be effective
  - Widespread financial illiteracy requires robust interventions




### What can be done to improve finlit, cont.

#### How these data can inform policy and programs

- Communication should be done in simple ways
  - Little knowledge of basic finance jargon
- We need large and scalable programs
  - Financial education in school
  - Financial education in the workplace
  - Financial education in the community (libraries, museums, other places where people go to learn)



## **Beijing Financial Literacy Manifesto**



"... the International Federation of Finance Museums (IFFM) is committed to promoting financial literacy globally, raising awareness that every individual in every country is in need of financial literacy."



## GFLEC's global network



## Final thoughts

#### Shifting paradigm

#### Financial literacy is like reading and writing

• As it was not possible in the past to participate in society without being able to read and write, so it is not possible to thrive in today's society without being financially literate

#### **▶**Building human capital for the 21<sup>st</sup> century

• Everyone deals with finance and finance is sufficiently complex that we cannot leave it to the individual to learn by himself/herself



### Quote

"Knowledge is in every country the surest basis of public happiness."

George Washington, First President of the United States (1789–97)



### Quote

"(Financial) knowledge is in every country the surest basis of public happiness."

George Washington, First President of the United States (1789–97)



#### Contact and further information

Annamaria Lusardi Global Financial Literacy Excellence Center (GFLEC)

E-mail: alusardi@gwu.edu

Webpage: www.gflec.org

Blog: http://annalusardi.blogspot.com/

Twitter: <u>@A\_Lusardi</u>



